

A Touchstone Energy[®] Cooperative

Report

2023 Annual

2023 Executive Report

We are very pleased to report to you, our consumer-members, on the condition of your cooperative. 2023 was a good but challenging year for the cooperative due to increasing inflation and inventory shortages. The cooperative's financial performance, however, during the year allowed us to continue improving our system and reliability.

The following are just some of our 2023 accomplishments:

Finance

Financially, REA Energy experienced a 12% increase in revenue in 2023. Our electricity sales of \$51,112,008 were due to a rate increase that offset increasing expenses and declining kilowatt-hour (kWh) usage. Our usage decreased by 3%, while expenses increased 16% in 2023. Our cost of power totaled \$28,951,823, which was a 27% increase from 2022.

This combination of increased revenue and a \$1.6 million patronage allocation from our wholesale electric power supplier allowed us to record a cash and noncash net margin of \$4,672,576, which met the requirements of our mortgage holders.

Detailed financial statements can be found on subsequent pages of this issue of *Penn Lines*. The cooperative's records were audited by an independent accounting firm, which issued a clean audit opinion.

Member Services

REA Energy Cooperative continued to expand member services in 2023.

- Held an in-person and virtual annual meeting, with nearly 400 members attending.
- Held a Member Appreciation Month in October in conjunction with National Cooperative Month.
- Redesigned the cooperative's website, reaenergy.com, and REA Energy Services' website, reaservices.com.
- Conducted high-voltage and safety demonstrations with our tabletop display at the Cookport Fair.
- Increased the use of mobile devices in field vehicles for up-to-date information flow.
- Continued communication and education with our members via regular posts to the cooperative's social media pages, *Penn Lines* articles and printed material.

- Continued to promote Touchstone Energy[®], a national cooperative that provides our members with benefits.
- Promoted the education of our youth by sending seven students on Youth Tour in Washington, D.C.
- Further promoted and enhanced the Members Sharing with Members Fund to help those in need due to unemployment or financial hardship.
- Encouraged large commercial members, known as key accounts, to expand our system, which may reduce costs for all members.
- Returned more than \$1 million to the membership through capital credits checks.

Adhering to our core principles, REA Energy will continue to enhance existing programs and offer new technology to better serve our members.

REA Energy Services

REA Energy Services, our for-profit subsidiary, continued to be successful due to an increase in commercial customers. REA Energy Services had solid sales in all four business lines, including heating, ventilation, and air-conditioning products (HVAC), electrical contracting, generators, and tree trimming.

REA Energy Services installs most types of HVAC systems, such as electric boilers, and three major heat pumps, including ductless, air-source, and geothermal systems. Through education, which emphasizes the cost-saving benefits of these products, we continue to install many of these systems. We anticipate future interest from members due to volatile fossil fuel prices versus low REA Energy electric rates. Since profits from this subsidiary are returned to the cooperative, the subsidiary's success helps to keep rates low.

Most of our products, such as heat pumps, provide direct profits to the cooperative and also increase electric sales, which also help to keep rates low. Not only does the cooperative benefit from the subsidiary, but members also benefit from purchasing high-efficiency products that help them save money on their monthly energy bills.

Our electrical contracting business line continues to provide safe electrical upgrades to our residential consumers and provides solutions for commercial consumers. Our load technicians play a pivotal role in increasing electric sales by providing services at a competitive price. This service makes it easier for commercial and industrial accounts to relocate to cooperative lines, which increases sales.

REA Energy Services recorded approximately \$920,940 in revenue for 2023. The solid sales numbers were due to great customer service, honesty and exceptional value, making REA Energy Services the company of choice for many people.

REA Energy Services will be offering more convenient and energy-efficient products and services in the future. Think of us for any future contracting jobs and tell a friend about our excellent products and services.

Rights of Way

REA Energy constantly monitors the reliability of our power system. Each year, an outage summary report identifies areas that need attention and, based on past history, where future outages are most likely to occur. Tree-related outages accounted for 56,783 outage hours in 2023, resulting in 19% of the total outage hours for the year.

Last year, the cooperative spent more than \$3.8 million on cutting trees in rights of way for line extensions to serve new members, as well as on regular cutting and herbicide treatments for existing rights of way. Contributions for rights of way were made by various companies and members in 2023.

Substations we focused on in 2023 were: Summerhill — cut 57 miles Birtle — cut 21 miles Kenwood — cut 84 miles Washington — cut 139 miles

St. Augustine — cut 115 miles The maintenance of rights of way is a time-consuming and labor-intensive task. If you notice trees that present an immediate threat to the cooperative's power lines, please contact us so we can investigate.

Reliability/System Improvements

REA Energy strives to provide reliable electric service to members. This past year, the cooperative rebuilt 16.6 miles of line across the system. Rebuilding, relocation and upgrading of electric lines included:

Overhead — 16.6 miles

Amsbry Metering Point ▶ Columbia Street — 2.7 miles Indiana North Substation ► Harrison Drive — 0.5 mile ▶ Thompson Road — 0.5 mile ▶ Wida Road — 2 miles Livermore Substation ▶ Lewisville Road — 0.7 mile ▶ Willams Road — 1 mile **Shadowood Substation** ► Goral Road — 0.6 mile ► Henry Road — 2 miles Summerhill Substation ▶ Jap Road — 0.5 mile ▶ State Route 160 — 0.9 mile Washington Substation ▶ Johnston Road — 1.4 miles ▶ Potts Road — 0.6 mile ▶ State Route 954 — 3.2 miles Substation/Metering Point ▶ Washington Substation — Replaced the aging wooden structure with new steel structures, transformers and regulators. REA Energy is in the fourth year of its

four-year work plan and the eighth year of its 10-year work plan. The four-year work plan runs through June 2025 and includes approximately 15 to 30 miles of reconductoring projects each year.

2023 Outages

REA Energy had 297,584 total member outage hours for 2023, compared to 211,449 in 2022. REA experienced three major-event storms in 2023, totaling 151,052 outage hours, compared to one major-event storm in 2022, totaling 26,624 outage hours. Outages on the transmission system owned by investor-owned utility, FirstEnergy, accounted for 22,889 member hours in 2023, compared to 49,713 member hours in 2022.

Management and staff continue to focus on system improvements and work closely with our transmission and power suppliers to improve reliability.

Annual Meeting

REA Energy's Annual Meeting is scheduled Thursday, Sept. 19, at the Kovalchick Convention Complex in Indiana, Pa.:

Doors open – 4 p.m.

Entertainment — 4:30 to 5:15 p.m. Business meeting starts — 5:30 p.m.

In conjunction with the in-person meeting, we will also offer members the ability to log on to a virtual platform to view the meeting. To register to view the annual meeting virtually, go to reaenergy.com and click on the "Annual Meeting Registration" button before noon Sept. 19. This will admit you to the virtual annual meeting and makes the named member(s) eligible to win a door prize.

REA Energy Board and Leadership



Michael J. Bertolino, Chairman, CCD, BLC, Gold

Board of Directors Wayne Farabaugh, Vice Chairman, CCD, BLC, Gold

Robert Neese, Secretary/Treasurer, Allegheny Director, CCD, BLC, Gold

> Rick Shope, PREA Director, CCD, BLC, Gold

Thomas Aurandt, CCD

Tom Beresnyak, CCD

Sandra Dill, CCD

Anthony Enciso, CCD, BLC

John R. Learn, CCD, BLC



Headquarters Office 75 Airport Road P.O. Box 70 Indiana, PA 15701-0070 724-349-4800 or 800-211-5667

Office Hours: Monday-Friday 7 a.m.-3:30 p.m. Ebensburg, Pa. 127 Municipal Road P.O. Box 273 Ebensburg, PA 15931-0273 814-472-8570

Office Hours: Monday, Wednesday, Friday 7 a.m.-3:30 p.m. Closed Tuesday and Thursday

Emergencies/Outages: 844-920-3395

Email: reaenergy@reaenergy.com

Website: reaenergy.com

2023 Statistics

Number of Services - 25,347 Miles of Electric Line - 2,731 System Peak (December) - 74,417 kW Kilowatt-Hours Sold - 370,745,390 kWh Net Plant Value - \$114,330,417 Est. Gross Load Mgmt. Savings - \$451,981 Water Heaters Controlled - 6,414 Water Heaters Issued to Date - 5,075 Round-Up Participants - 1,811 Full-Time Employees - 68



Chad Carrick, MBA, CFPC President and CEO

Staff Barry Baker, Indiana Operations Manager Erin Bauer, SHRM-CP, PAC Coordinator

> Shane Cribbs, CISSP, Network & Systems Manager

Dave Daugherty, CSP Safety & Right of Way Manager

Jeff Dishong, Ebensburg Operations Supervisor

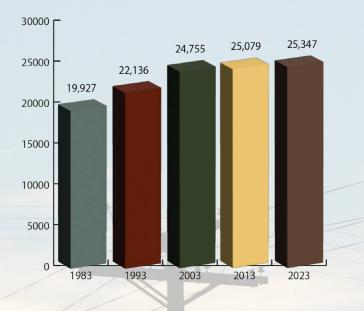
Lisa Gardill, CFPC Accounting & Finance Manager

Nicholas Hartman, Manager of Engineering

Stacy Hilliard, CCC, CKAE Communications & Marketing Manager Local Pages Editor

Bryon Roland, CPSM, CPM Purchasing & Facilities Manager

Renee Spalla, Supervisor of Consumer Services Chris Weller, Load Management Supervisor



378,036,840 370,745,390 40000000 350000000 313,299,390 30000000 246,193,303 250000000 195,235,917 20000000 150000000 10000000 50000000 0 1983 1993 2013 2023 2003

Number of Accounts

kWh Sold

Net Utility Plant

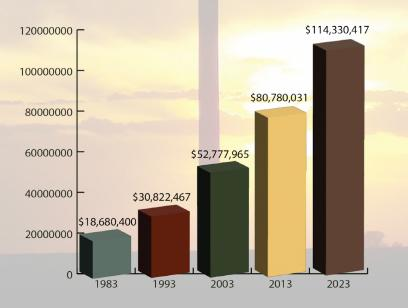


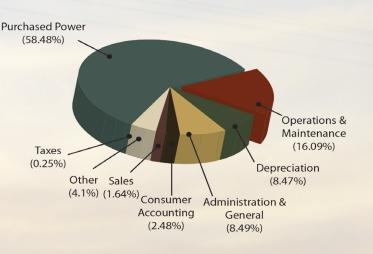
Photo Source: Cooperative.com

Nuclear - 10% ownership of the Susquehanna Steam Electric Station (57%)

Consumer-Member Interconnections (0.1%)

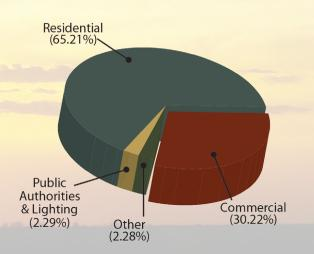
Hydro - Raystown Hydroelectric Plant and New York Power Authority (8.7%) Open Market Purchases - Mix of coal, natural gas, nuclear, and oil (34.2%)

How the Cooperative's Dollar Was Spent



Wholesale Power

Supply Sources



Sources of the Cooperative's Dollar

2023 Financial Report

			L		
Balance Sheets*			Statements of Revenue and Patronage Capital*		
<u>Assets</u>	December 31,			December 31,	
	2022	2023		2022	2023
Electric Plant			Operating Revenue	<u>47,494,091</u>	<u>53,873,821</u>
In Service and Construction in Progress	143,669,563	150,990,092			
Less: Accumulated Provisions for Depreciation	<u>35,238,674</u>	<u>36,659,675</u>	Operating Expenses		
TOTAL ELECTRIC PLANT	<u>108,430,889</u>	<u>114,330,417</u>	Cost of Power	22,774,316	28,951,823
nvestments in Associated Organizations	<u>22,067,748</u>	<u>23,220,151</u>	Distribution - Operations	1,771,433	1,939,632
			Distribution - Maintenance	5,775,263	6,025,707
<u>Current Assets</u>			Consumer Accounts	1,109,420	1,230,069
Cash	5,284,855	2,310,171	Sales	822,116	812,435
Temporary Investments	12,176,215	7,513,521	Administrative and General	4,090,014	4,201,571
Accounts Receivable (less reserves)	2,357,374	2,478,425	Depreciation	3,982,965	4,192,558
Accrued Utility Revenues	2,887,907	3,575,876	Other Operating Costs	1,881,824	2,027,852
Materials and Supplies (at average cost)	1,729,600	2,047,825	Taxes	59,205	124,151
Other Assets and Deferred Charges	505,214	<u>384,411</u>	Interest - Other	1,298	<u>1,476</u>
TOTAL CURRENT ASSETS	24,941,165	<u>18,310,229</u>	TOTAL OPERATING EXPENSES	<u>42,267,854</u>	<u>49,507,274</u>
TOTAL ASSETS	<u>155,439,802</u>	<u>155,860,797</u>			
			Fixed Charges		
quities and Liabilities			Interest on Long-Term Debt	<u>1,972,671</u>	<u>2,040,373</u>
Equities					
Memberships	93,560	95,110	<u>G & T and Other Capital Credits</u>	2,715,407	<u>1,768,102</u>
Patronage Capital	78,597,955	82,237,088			
Other Equities	152,816	153,822	NET OPERATING MARGINS	5,968,973	4,094,276
TOTAL EQUITIES	78,844,331				
	10,044,001	02,400,020	Non-Operating Margins		
<u>Liabilities</u>			Interest Income	182,972	575,062
Long-Term Debt:			Other Non-Operating Income (Expenses)	466,294	<u>73,093</u>
RUS Mortgage Notes (Less Current Maturities)	58,443,064	56,052,198	TOTAL NON-OPERATING MARGINS	649,266	<u>648,155</u>
CFC Mortgage Notes (Less Current Maturities)	2,593,837	1,464,534	Provisions for taxes on income	(64,632)	(69,855)
Other	1,642,500	1,045,174	NET MARGINS	6,553,607	4,672,576
Accumulated Post Retirement Benefit Obligation	616,180				
Current Maturities of Long-Term Debt	3,732,113	4,359,191	Patronage Capital at beginning of year	72,044,398	78,597,995
Accounts Payable:	0,702,110	1,000,101	Less: Retirement of Capital Credits	(0)	(1,033,443)
Purchased Power	2,107,342	2,431,221	Other Adjustment	(50)	(0)
Other	787,945	754,125			
Consumer Deposits and Prepayments	75,945	90,347	Patronage Capital at end of year	70 507 055	00 707 000
Other Liabilities and Deferred Credits	6,596,545	<u>6,544,216</u>		<u>78,597,955</u>	82,237,088
TOTAL LIABILITIES	<u>76,595,471</u>	<u>73,374,777</u>	Note: The Capital Credits from Allegheny Electric Cooperative, Inc., and other cooperatives, represent patronage capital credits allocated to us, but not paid.		
		<u> , ,</u>	The accounts of our cooperative for 2022	have been audited	by Buffamante,
TOTAL EQUITIES AND LIABILITIES	<u>155,439,802</u>	<u>155,860,797</u>	Whipple, Buttafaro, P.C., Jamestown, N.Y. The accounts of our cooperative for 2022 have been audited by Fiore Fedeli Snyder Carothers, LLP (FFSC). The auditors' com-		
*Consolidated Einspeigl Statements			plete report is on file in the office of the cooperative and is available for inspection		
*Consolidated Financial Statements	5		by members of the cooperative.		

CAUSES OF OUTAGES	S OF OUTAGE HOURS TOTAL OUTAGE HOURS (Hours out multiplied by the number of consumers affected)	1 2023 PERCENTAGE OF ALL OUTAGE HOURS
Major Storm	151,052	50.8%
Trees or Limbs	56,783	19.0%
Pre-Arranged	24,351	8.2%
Power/Transmission Supplier	22,889	7.7%
Distribution Line Equipment	21,732	7.3%
Unknown	7,025	2.4%
Customer Caused	6,976	2.3%
Animals	5,212	1.8%
Lightning	1,564	.5%
TOTALS	297,584	100%

Important Annual Meeting News!

The Annual Meeting of the members for REA Energy Cooperative, Inc. will be held Thursday, Sept. 19, 2024, at Kovalchick Convention Complex, 711 Pratt Drive, Indiana, Pa. Doors open at 4 p.m. The business meeting will begin at 5:30 p.m. Those who attend the in-person meeting will receive a gift and be eligible for door prizes.

For those unable to attend the meeting in person, there is an option to attend the meeting virtually. To register for the virtual meeting, visit reaenergy.com and click on the "Annual Meeting Registration" button. <u>Please register by noon Sept. 19.</u>

This admits you to the virtual annual meeting and also entitles the named member(s) a chance to win a door prize. Members who participate in the online meeting for the entire time will receive a \$10 bill credit. Informational videos, along with a list of Frequently Asked Questions on how to register and log in for the meeting, are posted on reaenergy.com. REA Energy Cooperative, Inc. Annual Meeting Thursday, Sept. 19, 2024 Kovalchick Convention Complex

- 4:30 p.m. Entertainment
- 5:30 p.m. Call to Order and Statement of a Quorum
 - Reading of Notices
 - Action on 2023 Minutes
 - Election Results (Districts 3 and 4)

Photo Source: Cooperative.com

- Chairman's Report
- President and CEO's Report
- Guest Speaker
- Unfinished Business
- New Business
- Adjournment
- Questions & Answers
- Awarding of Prizes

October is National Cooperative Month

Being part of a cooperative means being part of something special. REA Energy Cooperative will celebrate National Cooperative Month in October, along with more than 40,000 other cooperative businesses serving more than 140 million people nationwide.

This year, REA Energy will be celebrating Member Appreciation Month throughout October. Members who were not able to participate in the in-person or online meeting may present their member card (the bottom portion of their annual meeting notice) at either of REA Energy's offices in Indiana or Ebensburg to receive a gift packet. This will be given on a first-come, first-served basis. Only one gift packet per membership will be given, while quantities last. If you received an attendance gift at the in-person meeting or the \$10 bill credit for participating in the online meeting, you will not be eligible for a gift packet.

If you have any questions, please visit reaenergy.com or call 724-349-4800 or 800-211-5667.



Is your contact information up to date? Check on SmartHub to make sure or provide updates on the back of your **REA Energy bill.**

Right-of-Way Management/Facility Construction News

REA Energy contractors from Penn Line Tree Service will be trimming the rights of way of the Clyde and Uniontown substation areas in addition to emergency maintenance areas in September.

Members in the affected areas will be notified. Contractors will perform all right-of-way work per REA Energy specifications. All contractors will carry employee identification cards, and their vehicles will display their company name. If you have any questions, call 724-349-4800 or view the specifications at reaenergy.com.

Your Board of Directors













District 4



Michael J. Bertolino Chairman District 3

Wayne Farabaugh Robert P. Neese Vice Chairman Secretary/Treasurer District 8 District 5

Sandra Dill District 9

Anthony Enciso Tom Beresnyak District 1

Thomas Aurandt District 7

John R. Learn District 6

J.R. "Rick" Shope District 2

REA Energy is an equal opportunity provider and employer.